

Public Budget Meeting 2019-2020

February 28, 2019

King Edward/Deer Lodge Ward



Nicole Bowering



Holly Hunter



Jennifer Lawson

Board Vice Chair

Silver Heights/Booth Ward



Craig Glennie



Craig Johnson



Bryan Metcalfe

Kirkfield/St. Charles Ward



Bruce Chegus



Sandy Lethbridge



Cheryl Smukowich

Board Chair



Brett Lough
Chief Superintendent



Mike Friesen
Secretary Treasurer/CFO



Doreen Cost

Assistant Superintendent Education (K-8) & Student Services



Mike Wake

Assistant Superintendent Education (6-12) & Administration



Randy Calvert

Manager of Facilities & Maintenance




Carrie Melville
Assistant Secretary Treasurer



Rob Carnegie
Director of Technology

St. James-Assiniboia is a progressive school division located on the Assiniboine River in west Winnipeg. Our twenty-six schools, including one in the community of Headingley, represents the interests of 8,509 children from Kindergarten to Grade 12.









Division Staffing

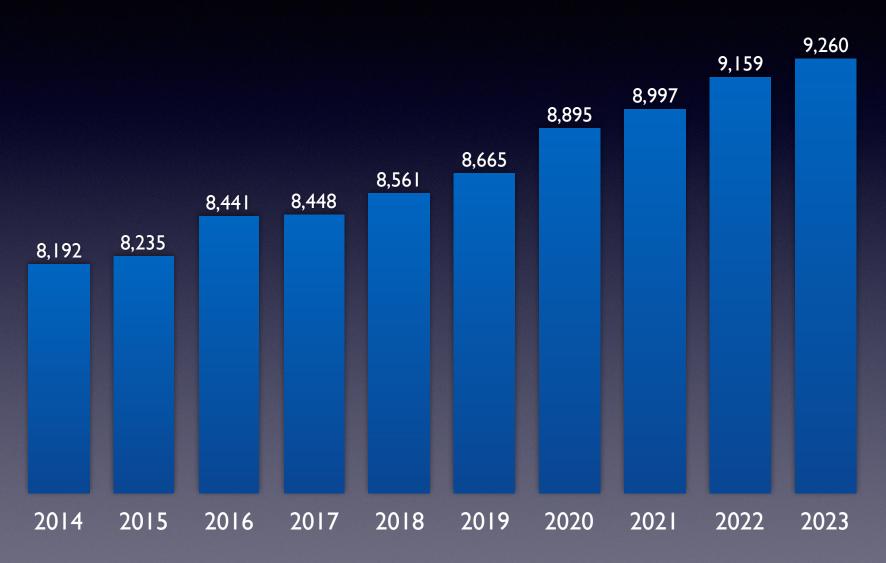
Category	FTE
Teachers	575.05
Instructional Support Staff	338.50
Custodians/Maintenance/Transportation	97.86
Secretarial/Clerical	73.36
School Based Administration	42.00
Education Support Services	25.92
Administration	16.70
IT Department	12.00
TOTAL	1,181.39
School Board Trustees	9.0

Division Enrolment

Level	Enrolment
Kindergarten	641
Early Years (Gr. 1-5)	3147
Middle Years (Gr. 6-8)	1919
Senior Years (Gr. 9-12)	2802
Total	8509


Data as of December 2018

10 Year Enrolment Trends



Actuals (as of September 30th)

Class Size Comparisons



Early Years 21.2 20.6 Middle Years 23.5 23.9 Senior Years 21.9 21.7

Division Planning Model



The School Division has developed a Five-Year Division-Wide Strategic Plan which includes the Division's Purpose, Vision, Mission, Values, Beliefs, and Strategic Directions.

Division Planning Model



The Strategic Plan provides direction for the annual planning activities of Division staff members.

Strategic Plans and directions, along with Reports to the Community are confirmed by specific Board Motion, and released to the Division staff for their guidance in school planning.

Annual Planning Cycle

JANUARY

Board Approves Division Priorities

JANUARY

Provincial Funding Announcement

FEBRUARY

Budget Development

Annual Planning Cycle

FEBRUARY

Public Budget Consultation

MARCH

Budget tax requirements approved



NOVEMBER

Parent/Trustee Forum



NOVEMBER

Trustee/Sr. Admin. **Division Planning** Session



OCTOBER

Division/School Plans Categorical Grant submissions to Dept

OCTOBER

Division Budget Committee Meetings **Building Site Reviews**

OCTOBER

Division Annual Plans Community Progress Report Released

Sr. Admin/School Admin Review Strategic Plan

OCTOBER

APRIL-JUNE

Division strategic planning for next year

School improvement planning for next year

> Student/Trustee **Forum**



SEPTEMBER

School Improvement Plans Submitted To Division

2019-2020 Budget Information

Budget Goals



- To focus resources on the classroom
- To maintain programs and quality
- To achieve a balance between educational needs and low taxation
- To address the increasing maintenance/ repair requirements of aging buildings

Budget Goals



- To align the budget with the Strategic Plan of the School Division
- To apply sustainable development principles (environmental, social, and economic)
- To comply with new government requirements for education
- To comply with new government accessibility legislation

The Provincial Funding Announcement of January 24, 2019 by Minister of Education & Training Kelvin Goertzen was a Provincial increase of 0.5%.

However, this Provincial increase is <u>not</u> distributed equally amongst all the School Divisions in Manitoba.



2016-2017 marked the <u>fifth</u> consecutive year the St. James-Assiniboia School Division had received a **0%** Provincial Funding increase.



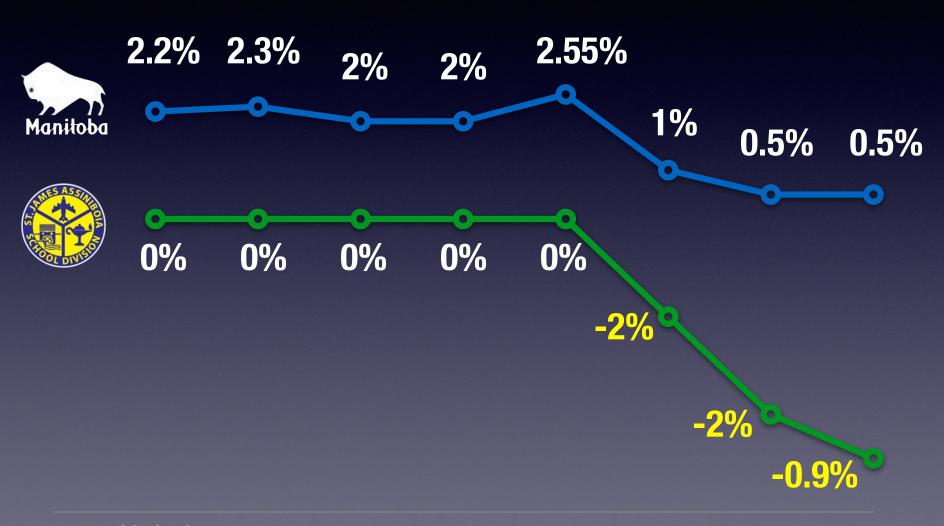
St. James-Assiniboia School Division received a -2.00% decrease.



St. James-Assiniboia School Division received another -2.00% decrease.



St. James-Assiniboia School Division received a further -0.90% decrease.



The Provincial Education Funding Formula provides the St. James-Assiniboia School Division with less revenue because of its higher portioned assessment or perceived ability to tax.

However, in 2019-2020, the Provincial Government directed all School Divisions to not exceed a 2% increase in their Special Requirement.

SJASD receives significantly less Provincial funding and can no longer fully access its tax base to fund the Provincial funding shortfall.

Provincial Funding Comparison

School Division	Assessment Per Pupil	Rank (High to Low)	Provincial Revenue per Pupil	Rank (High to Low)	Provincial Revenue % Total Revenue	Rank (High to Low)
Pembina Trails	\$630,272	1	\$6,346	6	49.4%	6
St. James- Assiniboia	\$610,145	2	\$6,808	5	51.8%	5
Louis Riel	\$494,398	3	\$7,553	4	59.2%	4
River East Transcona	\$428,612	5	\$7,778	3	64.9%	2
Winnipeg	\$438,125	4	\$8,084	2	59.5%	3
Seven Oaks	\$327,972	6	\$8,841	1	66.9%	1

Source: 2018-2019 FRAME Budget

If the 2019-2020 Provincial Support had simply been maintained at the same level as 2018-2019 (51.78%), St. James-Assiniboia School Division would have received \$57,915,894.



However, with the 2019-20 budget, the actual Provincial Support was reduced to 50.70%, resulting in a \$1,207,716 shortfall.

Provincial Support 50.70% \$56,708,178



The 2019-2020 Provincial Funding Announcement included funding cuts for SJASD:

• Formula Support Guarantee (\$613,364)
-------------------------------	------------

- Tax Incentive Grant (TIG) (\$580,087)
- Tax Incentive Grant Guarantee (TIGG) (\$510,477)

Formula Support Guarantee Reduction

2018-19 Actual	2019-20 Budget	Reduction
\$613,364	\$0	(\$613,364)

As enrolment increases, the Province deducts the additional funding from the Formula Support Guarantee until it reaches zero. The Division requires additional supports for increasing enrolment but grants attached to the new enrolment are not received.

The Formula Support Guarantee has been reduced to zero in 2019-2020.

Tax Incentive Grant (TIG)

	2018-19 Actual	2019-20 Budget	Reduction
TIG	\$2,900,436	\$2,320,349	(\$580,087)
TIG Guarantee	\$510,477	\$0	(\$510,477)
Total	\$3,410,913	\$2,320,349	(\$1,090,564)

The Tax Incentive Grant will be eliminated over 6 years. 2019-2020 is Year 2 of the reduction.

Provincial Funding

- In 2019-2020, Provincial Support is only 50.70% of the Total Operating Revenue.
- In 1985, the Province of Manitoba funded 72.95% of the Total Operating Revenue.
- If the current trend continues, Provincial Support will decline to 50% or less in the next year or two.
- The impact is very dramatic on the School Division's ability to provide services and on the taxation rate for the homeowner.

Increasing Enrolment 699 students in the next 5 years

Increased programming such as counselling, guidance, resource and curricular demands.

Increasing student costs related to programming for students with exceptional needs.

The Division will receive the same Provincial Block Allocation for student support as it did in 2018-2019.

Additional service costs for Educational Assistants, Special Placement services, Speech/Language Pathologists, Reading Clinicians, Occupational Therapists, Physiotherapists, Psychologists, and Social Workers

Aging facilities require more maintenance/repair.

- \$12,000,000 in the next 5 years
- Air conditioning replacement

Rising service costs such as utilities, insurance and legal fees.

Increasing salary and benefit costs as negotiated

Technology costs for fibre optic network, computer technicians, hardware replacement, software licenses and associated IT service costs

• \$9,092,457 in the next 5 years

Government Regulations (Accessibility, Carbon Tax, Workplace Health & Safety)

Government Benefit Changes (Canada Pension Plan Enhancement)

Increased government reporting requirements (FRAME, PSAB)

Level of Service

Level of Service

- Education and its role has changed significantly over time.
- A few areas of change include English as an Additional Language programming (EAL), vocational education, practical arts, business education, speech, drama, kindergarten, safety, driver education, technology, exceptional needs programming, nutrition and immunization.

Programs & Services 2019-2020

St. James-Assiniboia offers numerous unique programs and services

Reading Clinicians

Discovery Education Services

AFM Counselling

Online Learning

Family Access Program

Technical Vocation Education

Indigenous Education Programs

Community Liaison

English as an Additional Language Supports

Support for New Teachers

Teacher Professional Development

Support Staff Professional Development

Non-Teaching Staff Orientation

Newcomer Support

Effective Behaviour Supports: Behaviour Team

Bullying Prevention Programs

Community Partnerships Safe Schools Committee

Library Media Services

Sustainable Living Initiatives
Jameswood Alternative School

Parenting Information Programs

Maintenance: Capital Program

Deaf & Hard of Hearing Program

Full Day Kindergarten

Welcome to Kindergarten

Career Development & Placement

Early Childhood Development Initiative

Divisional Coordinators

International Baccalaureate Program

Basic French (English Program)

French Immersion

Advanced Placement Program International Student Program Continuing Education Programs

Winnipeg Jets True North Hockey Academy

Reading Recovery

Science Fair

Learning to Age 18 Supports

Literacy Supports Numeracy Supports

Literacy Links

Divisional Musical Theatre Divisional Choral Programs

Arts: Band, Choral, Dance Visual Arts, Drama

Guidance & Counselling

Integrated Technology Across the Curriculum

Resource Program
Fibre Optic Network
Clinical Services

Educational Support Services

School Resource Officers

Physical Education Programming

Assessment & Evaluation

The Manitoba Government has established a new commission to undertake a comprehensive and independent review of the K-12 education system.

The Commission is to begin consultation soon, seeking input from Manitobans.

Date and locations of these public consultations have not yet been announced.

The success of the Review is completely reliant on organizations, parents, school staff, teachers, grandparents, seniors, municipalities, First Nations and Metis organizations, students, and every citizen making their voice heard.

As a School Board, we are committed to participating fully in the Education Review. We encourage you to participate whether it is speaking at a town hall, sending in an online submission or completing the survey.

It is crucial that the voice of our St. James-Assiniboia community is part of this important conversation.

If you have any questions, please do not hesitate to contact one of your local School Trustees.

You can also visit the following websites to learn more...



Manitoba School Boards Association www.mbschoolboards.ca



Manitoba Commission on K-12 Education www.edu.gov.mb.ca/educationreview

Advantages of Local Decision Making

Advantages of Local Decision Making

- Allows elected representatives to analyze and assess the needs of students in their local School Division
- Allows parents to have input into setting priorities for their own schools
- Allows the School Division to set appropriate class sizes and adjust staffing based on classroom needs

Advantages of Local Decision Making

- Gives community access to their trustees
- Helps schools manage changes imposed from outside the Division
- Revenue raised from education property taxes stays in our community

Local Taxes = Local Choice

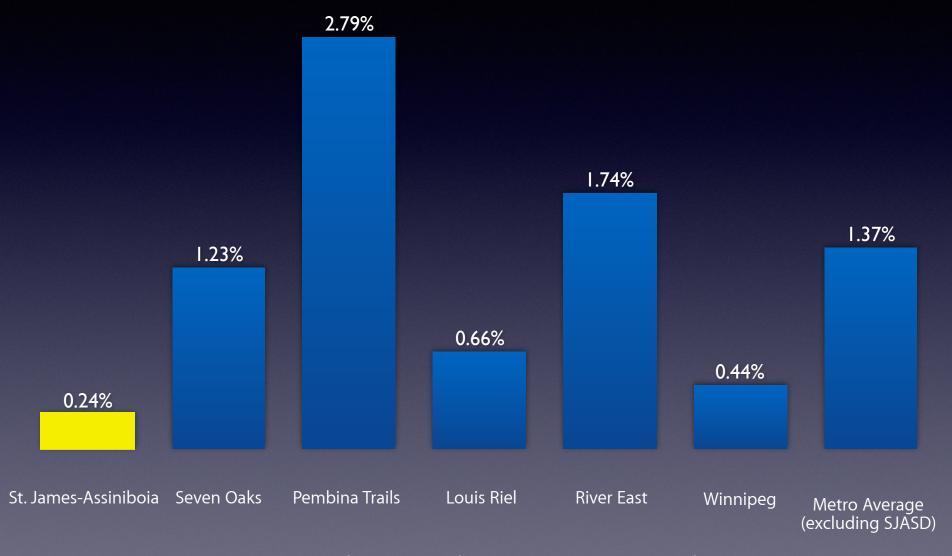
Property Assessment

Property Assessment

- A higher growth in Portioned Assessment allows a School Division to have a smaller tax % increase.
- St. James-Assiniboia School Division has slow growth in Portioned Assessment.
- City of Winnipeg Portioned Assessment for the School Division in 2019 has increased by only 0.24%.
- By comparison, the Metro Average Portioned Assessment has increased 1.37%.

This data is based on City of Winnipeg assessment updates as of February 11, 2019.

2019 Portioned Assessment



Source: City of Winnipeg - February 11, 2019 Assessment Update

Manitoba Public Schools Act

The Manitoba Public Schools Act requires that the Province of Manitoba and School Divisions share the responsibility for financing public schools.

Annually, a School Division establishes its taxation requirements by approving a Special Levy and a Special Requirement.

Special Requirement

The Special Requirement is based on the 2019-2020 Budget or Fiscal Year (July 2019 - June 2020).

The Provincial Government has directed School Divisions to not exceed a 2% increase.

Provincial Government	SJASD
2%	2%

The Special Levy is based on the 2019 calendar year. (January 2019 to December 2019)

- Local education property tax is called the Special Levy.
- Historically, it was to provide programs and services valued by the community.
- For example, in St. James-Assiniboia:
 - Full Day Kindergarten
 - Advanced Placement
 - International Baccalaureate
 - Integrated Arts

- Today, the Special Levy is utilized to fund a substantial portion of basic educational programming.
- In 2019-2020, the Special Levy will represent 46.04% of the Total Operating Revenue.

- The St. James-Assiniboia School Division is committed to maintaining a low mill rate in the City of Winnipeg.
- The Division is projecting an education mill rate of 13.435 for 2019 which is a 3.56% increase on the 2018 mill rate of 12.973.
- The mill rate is projected on a City of Winnipeg portioned school assessment of \$4,353,697,459. (February 2019)
- St. James-Assiniboia continues to have the second lowest school property tax out of the six Metro School Divisions.

Education Mill Rate

Education Mill Rate



2019 represents a 3.56% increase

Average Home in St. James-Assiniboia



Average Home Value 2019

\$275,100

Average Home Data provided by the City of Winnipeg

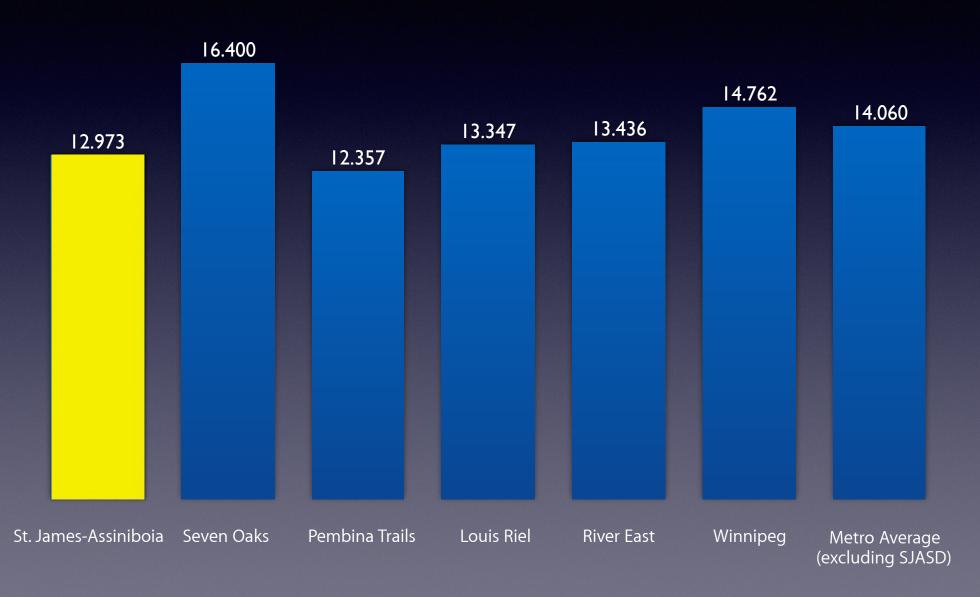
Jifference

Education Property Tax Increase on a House in St. James-Assiniboia

Constant House Value	Portioned Assessment of House: 45%	Education Mill Rate	Education Property Tax	
\$275,100 2019 Tax Year	\$123,795	13.435	\$1,663.19	
\$275,100 2018 Tax Year	\$123,795	12.973		.77
\$0	\$0	0.462	\$57.20 3.56% *	month

* Based on City of Winnipeg Assessment February 2019

Metro School Division Mill Rate Comparison 2018

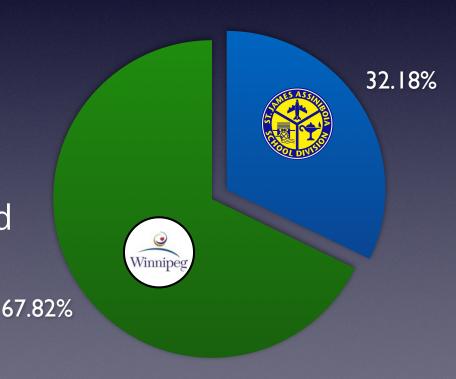


Metro School Division Education Property Tax Comparison 2018



Property Tax Bill

- The average assessed home value in St. James-Assiniboia in 2018 was \$274,700. The Education Property Tax net of the Education Property Tax Credit was \$904 in 2018.
- Net Education Property Tax represented only 32.18% of the average homeowner's property tax bill.
- The remaining 67.82% represented City of Winnipeg Property Tax requirements.



Education vs. City Property Taxes in St. James-Assiniboia



Net Education Property Tax

Net Education Property Tax includes School Division Levy, Education Property Tax Credit.

City of Winnipeg Property Tax

City of Winnipeg Property Tax includes Municipal taxes and Sewer/Water.

Current Education Funding

Current Education Funding

- In 2019, Education Property Taxes will fund 46.04% of education costs in St. James-Assiniboia School Division*
 - * This percentage varies by Division.
- While not perfect, and overly reliant on property tax, the current model allows local property taxpayers to influence local educational decisions.

2019-2020 Revenue

Local Education Property Tax \$51,500,361 46.04%

> **Other School Divisions** \$563,500

\$150,000 **First Nations**

Private Organizations & \$2,131,842

Individuals

\$786,370 **Other Revenue**

Province \$56,708,178 50.70%

\$111,849,931

TOTAL

For the 2019-2020 school year, the Division has a draft operating expenditure budget of \$109,485,763 which is a 0.66% increase from the 2018-2019 budget of \$108,772,302.

Many of the expenditures have offsetting revenues:

International Education \$1,384,600

Early Enhancement \$1,202,884

Continuing Education \$530,000

Leased Space \$422,370

Significant Operating Expenditure reductions are included within the 2019-2020 Budget:

Pupil Transportation Services	\$409,833
Computer Replacements	\$225,953
Division Administration	\$192,743
Special Placement Services	\$100,000
Retirements/New Hires	\$100,000
Coordinator/Coach Restructure	\$86,000
Property Taxes	\$20,000

\$1,134,529

Major components of the 0.66% or \$713,461 expenditure change are:

Salaries & Benefits	\$1,354,472
Services	(\$527,118)
Supplies & Equipment	(\$157,698)
Transfers	\$49,306

Expenditure Budget SALARIES & BENEFITS

Salary and benefit expenditures have increased \$1,354,472 or by 1.51% which include the following factors:

- Salary Settlements
- Salary Increments
- Retirement Plan for Non-Teaching Employee Contributions
- Canada Pension Plan Enhanced Plan
- Employment Insurance
- Group Life Premiums
- Retirements

Salary costs are offset partially by revenue generated from external grants

Expenditure Budget SERVICES

Services have decreased by (\$527,118) or (4.75%) as a result of:

Pupil Transportation (\$409,833)

Information Technology Services (\$116,204)

Special Placement (\$100,000)

Maintenance Repair/Replacement \$100,000

Property Taxes (\$20,000)

In 2019-2020, The School Division revised its transportation policy from 1.0 km to 1.6 km to be consistent with other School Divisions and the Provincial Education Funding Model.

Expenditure Budget SUPPLIES & EQUIPMENT

Supplies and Equipment expenditures have decreased by (\$157,698) or (2.69%) as a result of:

Computer Equipment Replacement	(\$225,953)
Media Materials	\$51,627
Instructional Teaching Supplies	\$12,231

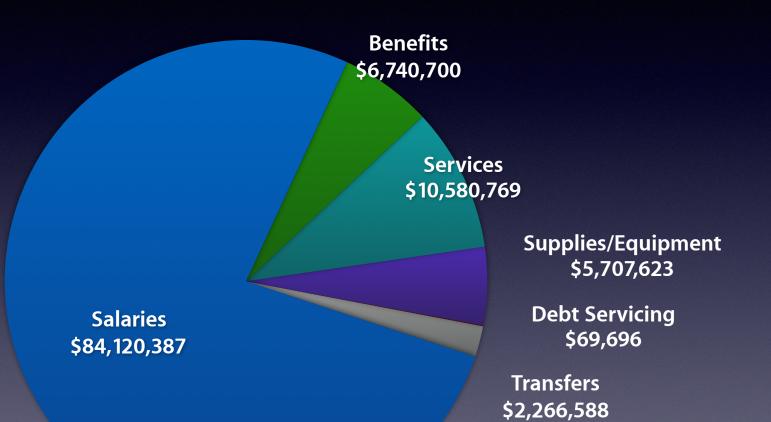
Expenditure Budget TRANSFERS

Transfer expenditures have increased by \$49,306 or 2.22%

Non-Resident Fees have been budgeted at \$452,000 to reflect the costs being incurred during 2018/2019.

The fees are offset by Non-Resident Revenue of \$563,500.

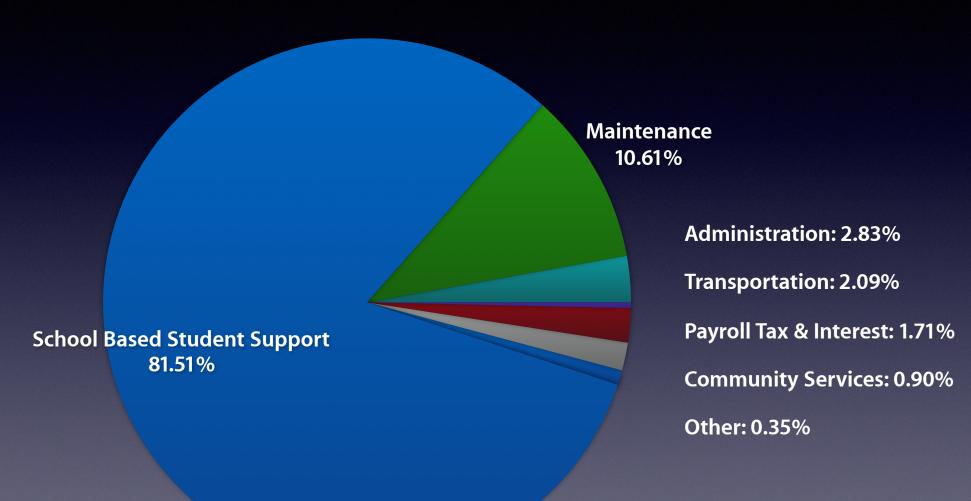
Payroll tax has increased by \$18,306 which is offset by the Provincial General Support Grant.

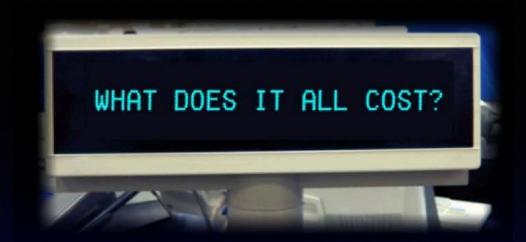


TOTAL \$109,485,763

How will we spend \$109.5M?

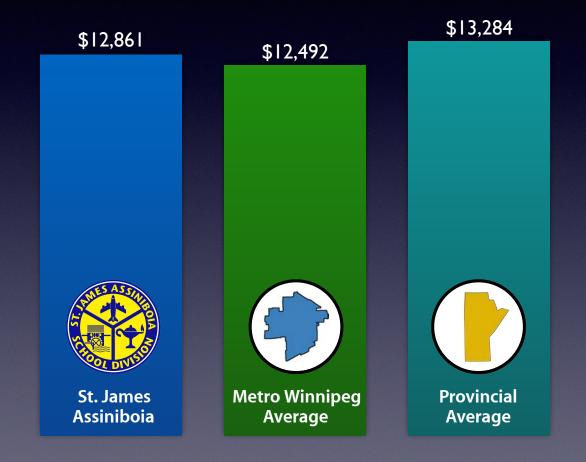
How will we spend \$109.5M?





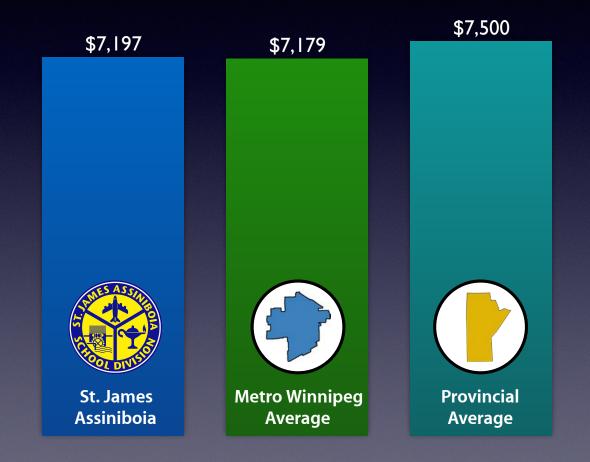
```
AVERAGE TEACHER SALARY
  $88,176
  $226,867
           TEXTBOOKS
  $378,112
           INSURANCE
  $131,000 SCHOOL BUS
$1,113,815
           EQUIPMENT/FURNITURE
$2,236,690
           GAS/WATER/HYDRO
$1,808,588
           PAYROLL TAX
           COMPUTERS
  $907,686
  $235,000
           PROPERTY TAXES
$1,130,000
           ANNUAL BUS CONTRACT
   $90,000 SNOW REMOVAL
   $35,000
           AUDIT FEE
```

(Cost per pupil)



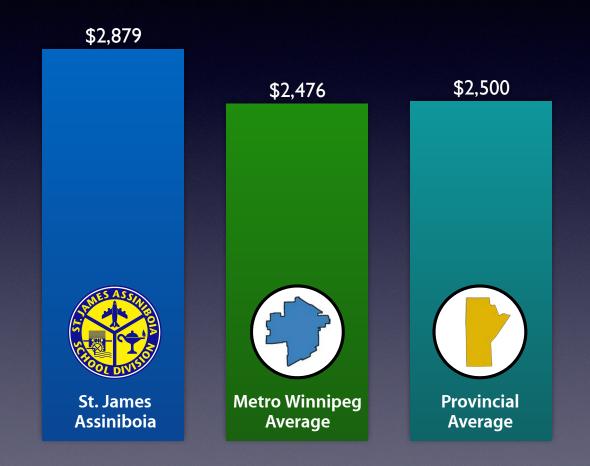
Operating Expenditure

(Cost per pupil)



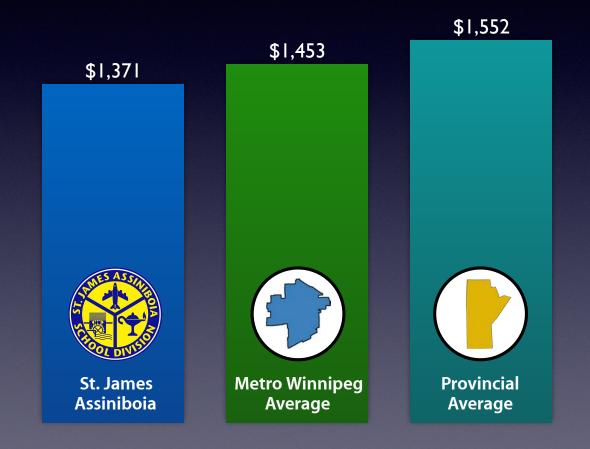
Regular Instruction

(Cost per pupil)



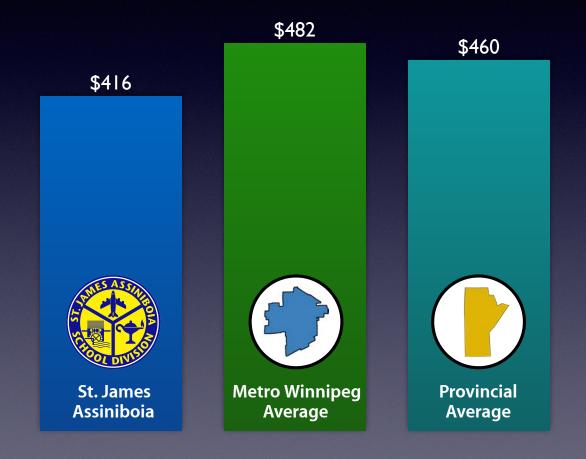
Students with Exceptional Needs

(Cost per pupil)



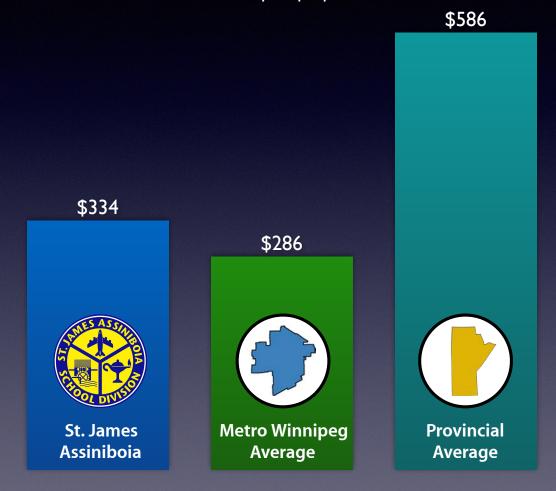
Operations & Maintenance

(Cost per pupil)



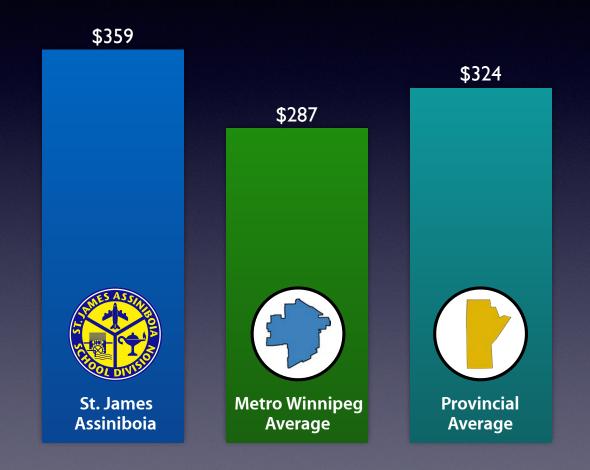
Instructional Support Services

(Cost per pupil)



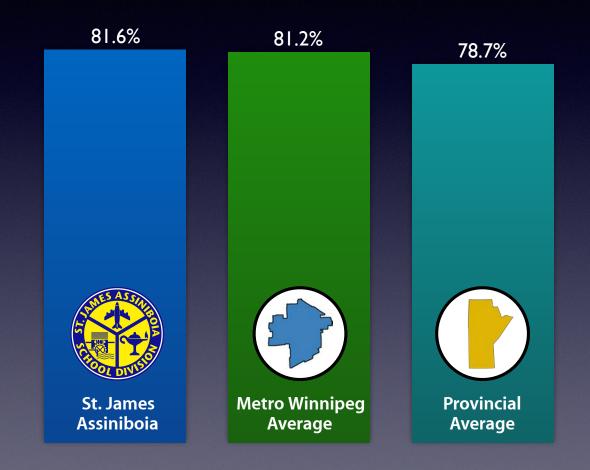
Transportation

(Cost per pupil)



Information Technology

(Cost per pupil)



Direct Support to Students

Operating Reserve

Operating Reserve

The operating reserve will not be drawn down to balance the 2019-2020 Budget.

The gross accumulated operating reserve as of June 30, 2020 is projected to be \$2,967,967 or 2.70% of operating expenditures.

The Provincial Guideline is 4% of Operating Expenditures.

The operating reserve can be used to finance unanticipated increases in expenditures, new initiatives, building repairs, manage unanticipated Provincial funding decreases, changes in portioned assessment and to offset large tax increases in the future.

The 2019-2020 Draft Budget is aligned with the Division's Strategic plan.

The Board of Trustees local decision making continues to focus on continually improving our student's education through the many programs and services that are valued by the local community within funding constraints.

- 2019 Provincial Education Review
- 2019 Provincial Funding Announcement Cut (0.9%)
- Provincial Funding Support funds only 50.70 % of Total Operating Revenue
- Operating Expenditure Increase (0.66%)

- Slow Portioned Assessment Growth: 0.24%
- Operating Reserve of 2.7%
- Second Lowest Education Mill Rate in Winnipeg at 13.435
- Tax Increase of 3.56%
- Average Home Tax Increase of \$57.20 (\$4.77/month)

Every year, hundreds of individuals and corporations assist the St. James-Assiniboia School Division in different activities that help our students benefit from strong partnerships in the community.

Thank You

